

AH Mini-Cat Air Powered Hoists with Pendant and Cord Controls and Hook Suspension

The AH Mini-Cat Series of air hoists was designed with exceptionally low headroom and will easily handle many construction, assembly line and workstation applications.

Features and Benefits

Unlimited Duty Cycle

For continuous operation

Extremely Compact & Lightweight Body

Allows for easy operation, transportation and storage

Airtight Hoist

Results in efficient use of air

High Speed Lifting

Maximum speed gets jobs done quickly

Vane Motor Design

Permits very fine feathering control

Aluminum Valve Section

Reduces effects of corrosion

Low Noise Levels

Adds to operator comfort

Disc Motor Brake System

For reliable load support

Nickel Plated Load Chain

Resistant to corrosion, abrasion and wear

Standard Hoist Specifications

Capacity Range

250 - 500 lb.

Standard Lift

10' (longer lifts available)

Standard Pendant or Cord Length

4' less than lift (longer lengths available)

Air Supply Requirement

19 - 34 cfm at 60 - 90 psi

Air Lubrication

Minimum 10 to 15 drops of oil per minute (2 – 3cc/min.)

Air Filtration

Maximum 5 micron air filter or finer required

Air Inlet Port

3/8" NPT

Air Supply Hose Minimum Size

3/8"

Operating Conditions

Temperature range +14° to 140°F Humidity 85% or less

Chain Containers

Optional Plastic







AH Mini-Cat Air Powered Hoists with Pendant and Cord Controls and Hook Suspension

PENDANT MODEL—SPECIFICATIONS

Capacity (lbs)	Product Code	Headroom (in)	Standard Lift (ft)	Load Chain Dia. (mm) X Chain Fall Lines	Net Weight with Standard Lift (lbs)	Weight for Additional One Foot of Lift (lbs)
250	AH250P	12.0	10	4 x 1	19	0.49
500	AH500P	12.0	10	4 x 1	19	0.49

Speeds—ft/min at 90 psi:

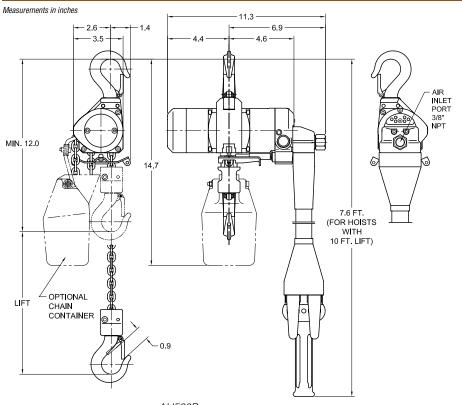
Capacity	Product	l	Jp	Down		
(lbs)	Code	Full Load	No Load	Full Load	No Load	
250	AH250P	42 (33)	55 (48)	48 (45)	43 (38)	
500	AH500P	29 (18)	55 (48)	53 (51)	43 (38)	

Air Consumption—cfm at 90 psi:

Capacity	Product	U	lp	Do	wn
(lbs)	Code	Full Load	No Load	Full Load	No Load
250	AH250P	28 (21)	31 (24)	27 (21)	26 (20)
500	AH500P	26 (19)	31 (24)	28 (22)	26 (20)

Values in parentheses for air supply at 60 psi.

PENDANT MODEL — DIMENSIONS



AH500P

CORD MODEL — SPECIFICATIONS

Capacity (lbs)	Product Code	Headroom (in)	Standard Lift (ft)	Load Chain Dia. (mm) X Chain Fall Lines	Net Weight with Standard Lift (lbs)	Weight for Additional One Foot of Lift (lbs)
250	AH250C	12.0	10	4 x 1	15	0.26
500	AH500C	12.0	10	4 x 1	15	0.26

Speeds—ft/min at 90 psi:

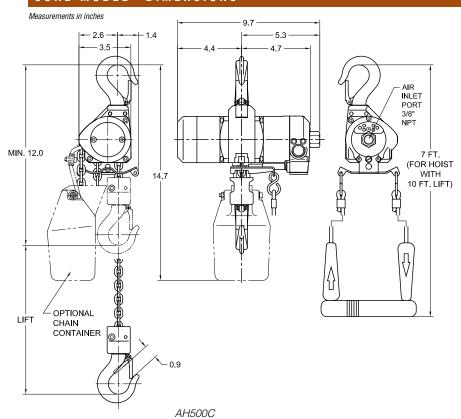
Capacity	Product	U	lp	Do	wn
(lbs)	Code	Full Load	No Load	Full Load	No Load
250	AH250C	47 (37)	61 (53)	51 (47)	45 (40)
500	AH500C	32 (20)	61 (53)	56 (54)	45 (40)

Air Consumption—cfm at 90 psi:

Capacity	Product	U	lp	Down		
(lbs)	Code	Full Load	No Load	Full Load	No Load	
250	AH250C	32 (24)	34 (27)	30 (24)	28 (23)	
500	AH500C	29 (21)	34 (27)	32 (26)	28 (23)	

Values in parentheses for air supply at 60 psi.

CORD MODEL - DIMENSIONS





AH Mini-Cat Air Powered Hoists with Manipulator Control and Hook Suspension

Harrington's AH Mini-Cat Series air hoists also offer a unique ergonomic manipulator control feature designed to support the special repetitive working practices of assembly line and workstation areas in a wide variety of industries.

Refer to page 4 for standard hoist specifications.

Unique Features and Benefits

Manipulator Control

Unique one-handed control replaces standard pendant or cord.

This design is adjustable for either left- or right-handed operation.

Permits the operator to have a free hand to easily position the load.

Unique Hoist Specifications


Standard Lengths

6.5' Lift—9' reach (approx.)

13' lift—17' reach (approx.) (reach equals lift plus headroom)

Chain Containers

Standard Plastic





MANIPULATOR MODEL—SPECIFICATIONS

Capacity (lbs)	Product Code	Headroom (in)	Standard Lift (ft)	Load Chain Dia. (mm) X Chain Fall Lines	Net Weight with Standard Lift (lbs)	Weight for Additional One Foot of Lift (lbs)
250	AH250M	33.0	6.5	4 x 1	24	0.47
500	AH500M	33.0	6.5	4 x 1	24	0.47

Speeds—ft/min at 90 psi:

Capacity	Product	U	lp	Do	wn
(lbs)	Code	Full Load	No Load	Full Load	No Load
250	AH250M	41 (32)	54 (47)	47 (44)	42 (37)
500	AH500M	29 (18)	54 (47)	53 (50)	42 (37)

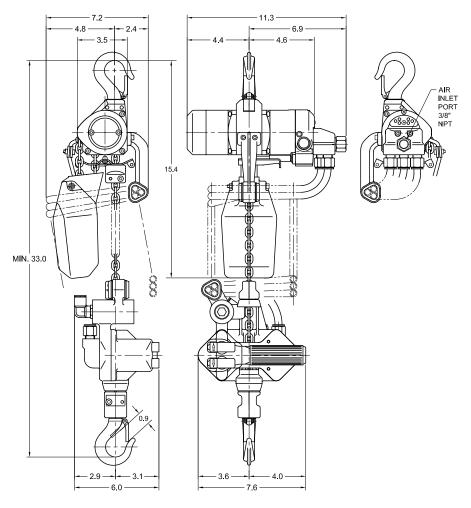
Air Consumption—cfm at 90 psi:

Capacity	Product	U	lp	Do	wn
(lbs)	Code	Full Load	No Load	Full Load	No Load
250	AH250M	28 (21)	31 (24)	27 (21)	26 (20)
500	AH500M	26 (19)	31 (24)	28 (22)	26 (20)

Values in parentheses for air supply at 60 psi.

MANIPULATOR MODEL—DIMENSIONS

Measurements in inches





AH Mini-Cat Air Powered Hoists with Lug Suspension

MINI TROLLEY—SPECIFICATIONS

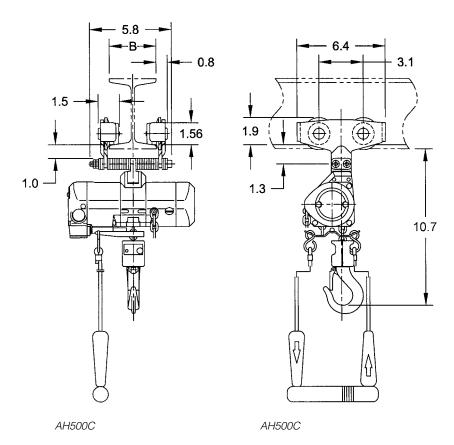
Maximum Capacity (lbs)	Product Code	Adjustable Beam Width B (in)	Minimum* Radius for Curve (in)	Net Weight (lbs)	Approximate Shipping Weight (lbs)
525	ET525	1.97 – 3.94	23.6	4.0	5.0

Lug mount only.



MINI TROLLEY—DIMENSIONS

Measurements in inches Dimensions for pendant and cord controls are identical.



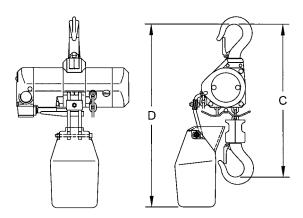
^{*}For larger flanges, hook mount AH air hoists to PTF2/GTF2 1/2 or 1 Ton trolleys.

AH Mini-Cat Air Powered Hoists with Options

HOISTS WITH PLASTIC CHAIN CONTAINERS—DIMENSIONS

Hoist Product Code	Max. Lift (ft)	Container Headroom D (in)	Hoist Headroom C (in)
AH250C/P	10	14.7	12.0
AH500C/P	20	16.1	12.0

Chain containers are easily installed.



AH with Chain Container

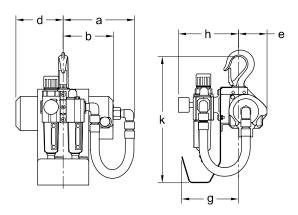
HOISTS WITH L, FL AND FRL-DIMENSIONS

Cap.	Product	(i	n)	h	d	e		l (i	h n)	k
(lbs)	Code	C	P&M	(in)	(in)	(in)	(in)	L & FL	FRL	(in)
250	AH250C/P/M	6.6	8.2	4.7	4.4	2.6	5.3	4.2	5.5	11.7
500	AH500C/P/M	6.6	8.2	4.7	4.4	2.6	5.3	4.2	5.5	11.7

L = Lubricator

FL = Filter and Lubricator

FRL = Filter, Regulator and Lubricator



AH with L, FL and FRL